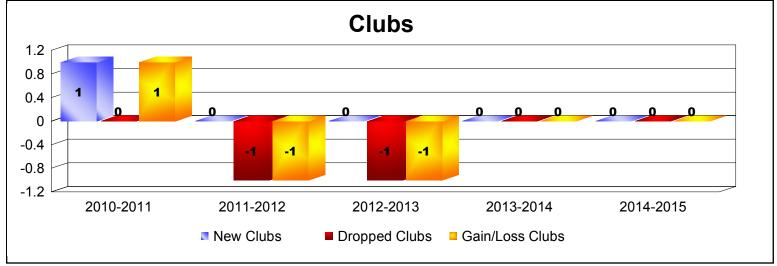
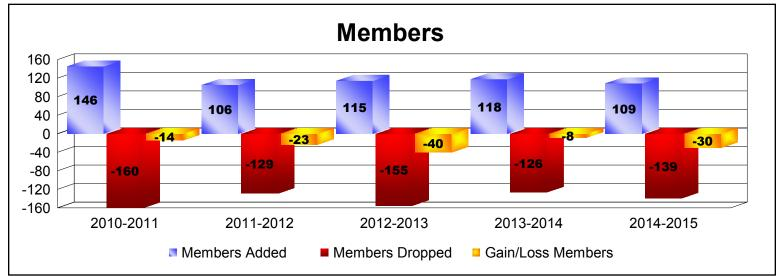
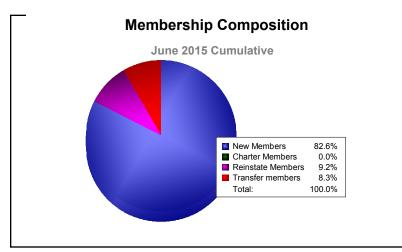
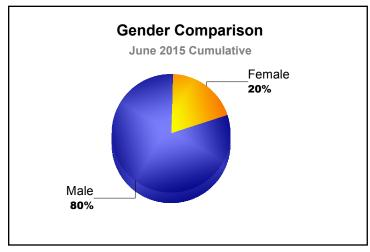
District 103NIE As of June 2015 Cumulative

Year	New Clubs	Dropped Clubs	Gain/ Loss Clubs	New Members	Charter Members	Reinstate Members	Transfer Members	Total Member Added	Total Members Dropped	Gain/ Loss Members
2010-2011	1	0	1	113	22	5	6	146	-160	-14
2011-2012	0	-1	-1	89	0	4	13	106	-129	-23
2012-2013	0	-1	-1	89	0	5	21	115	-155	-40
2013-2014	0	0	0	108	0	2	8	118	-126	-8
2014-2015	0	0	0	90	0	10	9	109	-139	-30
Average	0	0	0	98	4	5	11	119	-142	-23









MBR0065 Page 1 of 1 7/23/2015 9:08:32AM